



Computer Networks Term B10

Network Layer Outline

- . IP Issues
 - Fragmentation, addressing, subnets
- DHCP
- Network Address Translation (NAT)
- . Link State Routing
 - Reliable Flooding
 - Dikjstra's Algorithm
- Hierarchical Routing
- RIP, OSPF, BGP



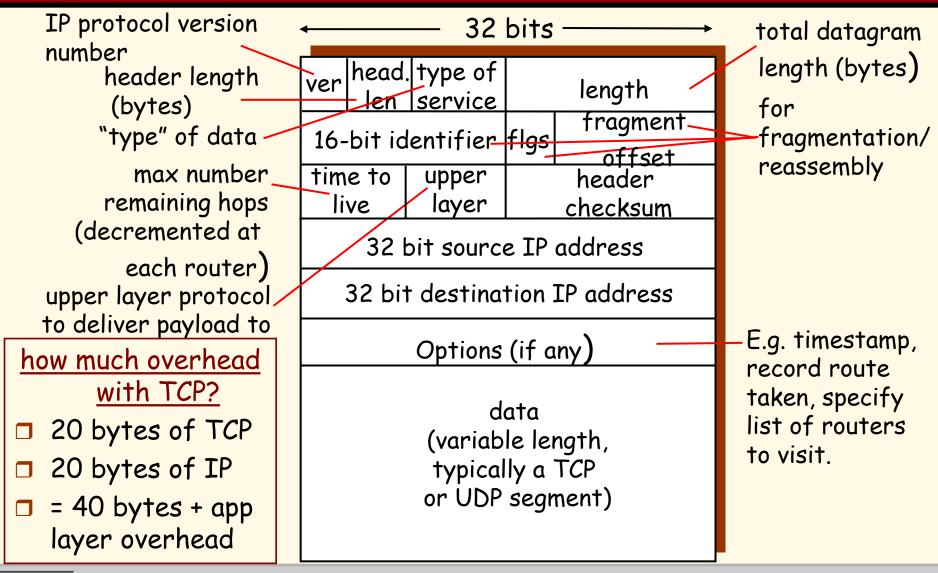
Chapter 4: Network Layer

- . 4. 1 Introduction
- 4.2 Virtual circuit and datagram networks
- 4.3 What's inside a router
- 4.4 IP: Internet Protocol
 - Datagram format
 - IPv4 addressing
 - ICMP
 - IPv6

- 4.5 Routing algorithms
 - Link state
 - Distance Vector
 - Hierarchical routing
- 4.6 Routing in the Internet
 - RIP
 - OSPF
 - BGP
- 4.7 Broadcast and multicast routing



IP Datagram Format

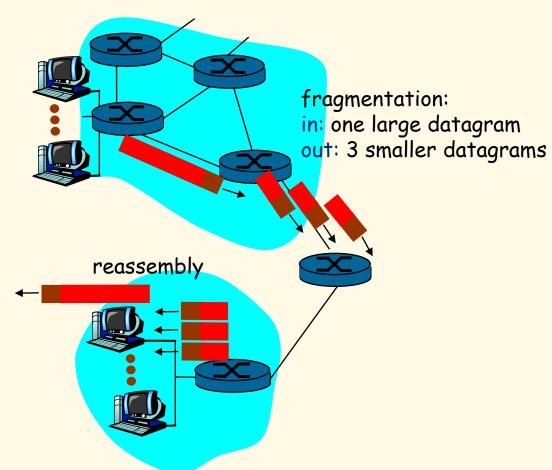




Computer Networks Network Layer

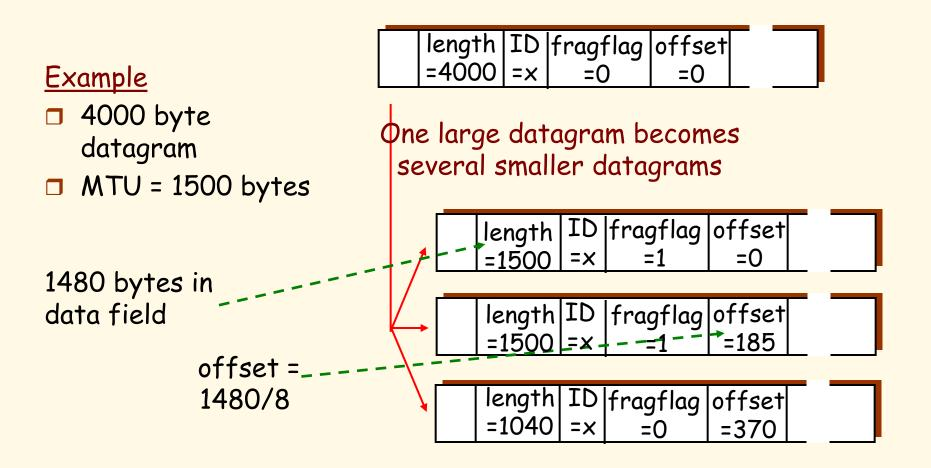
IP Fragmentation & Reassembly

- network links have MTU (max.transfer size) - largest possible link-level frame.
 - different link types, different MTUs
- large IP datagram divided ("fragmented") within net
 - one datagram becomes several datagrams
 - "reassembled" only at final destination
 - IP header bits used to identify, order related fragments





IP Fragmentation and Reassembly





Chapter 4: Network Layer

- . 4. 1 Introduction
- 4.2 Virtual circuit and datagram networks
- 4.3 What's inside a router
- 4.4 IP: Internet Protocol
 - Datagram format
 - IPv4 addressing
 - ICMP
 - IPv6

- 4.5 Routing algorithms
 - Link state
 - Distance Vector
 - Hierarchical routing
- 4.6 Routing in the Internet
 - RIP
 - OSPF
 - BGP
- 4.7 Broadcast and multicast routing



IP Addressing: Introduction

- IP address: 32-bit identifier for host, router *interface*
- *interface*: connection between host/router and physical link
 - router's typically have multiple interfaces
 - host typically has one interface
 - IP addresses associated with each 223.1.1.1 = 11011111 00000001 0000001 0000001 interface



223.1.1.1 223.1.2. 223.1.1.2 223.1.1.4 223.1.2.9 223.1.2 223.1.3.27 223.1.1.3 223.1.3.2 223.1.3.1

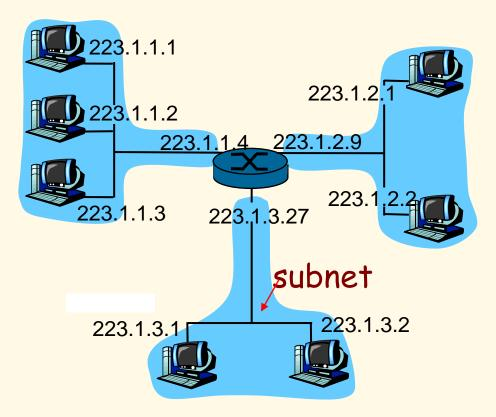
Subnets

- IP address:

- subnet part (high order bits)
- host part (low order bits)

• What's a subnet ?

- device interfaces with same subnet part of IP address.
- can physically reach each other without intervening router.



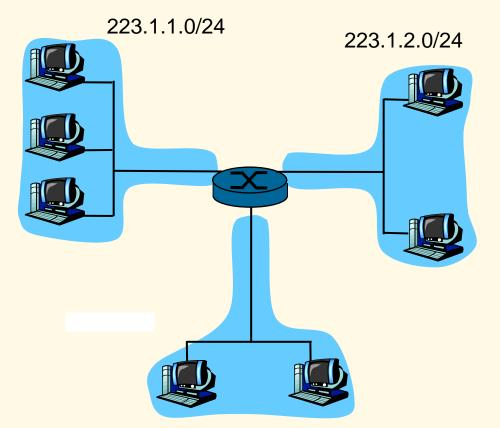
network consisting of 3 subnets



Subnets

Recipe

To determine the subnets, detach each interface from its host or router, creating islands of isolated networks.
 Each isolated network is called a subnet.



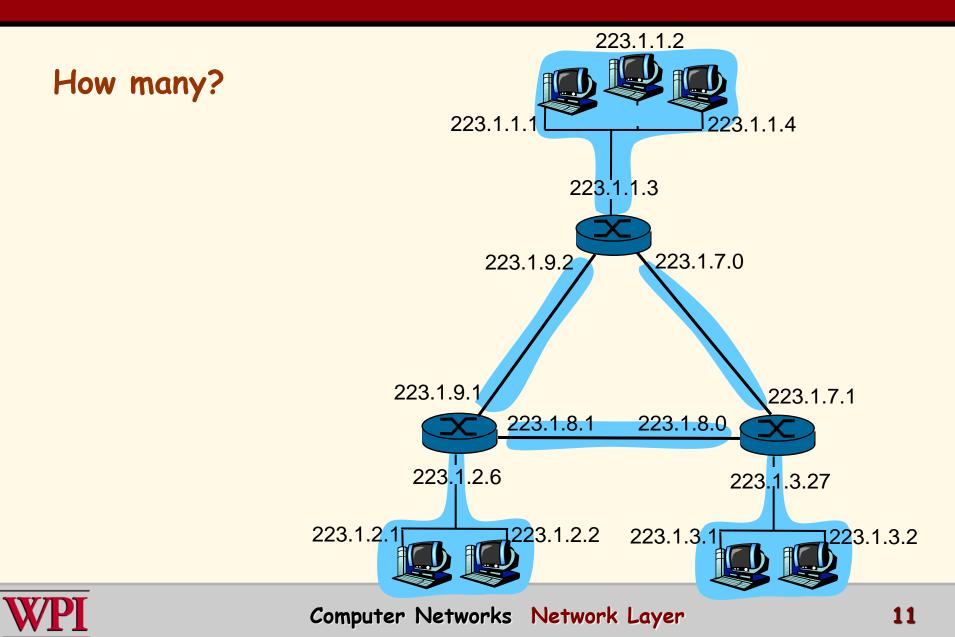
223.1.3.0/24

Subnet mask: /24 :: defined by the leftmost 24 bits.



Computer Networks Network Layer

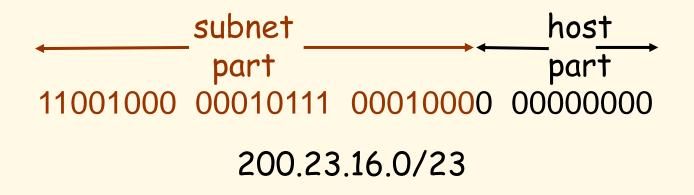
Subnets



IP Addressing: CIDR

CIDR: Classless InterDomain Routing

- subnet portion of address of arbitrary length
- address format: a.b.c.d/x, where x is
 # bits in subnet portion of address.





IP Addresses: How to Get One?

Q: How does a host get IP address?

hard-coded by system admin in a file

- Windows: control-panel->network >configuration->tcp/ip->properties
- UNIX: /etc/rc.config
- DHCP: Dynamic Host Configuration Protocol: dynamically get address from a server
 - A "plug-and-play" protocol



DHCP: Dynamic Host Configuration Protocol

Goal: Allow a host to *dynamically* obtain its IP address from network server when it joins the network.

Can renew its lease on address in use.

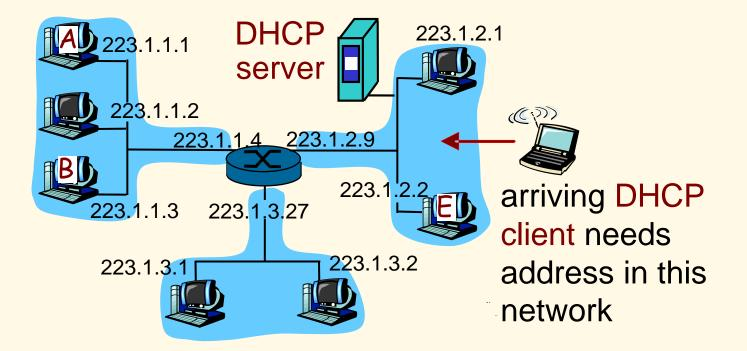
- Allows reuse of addresses (only hold address while connected an "on").
- Support for mobile users who want to join network (more shortly).

DHCP overview:

- 1. host broadcasts "DHCP discover" msg [optional]
- 2. DHCP server responds with "DHCP offer" msg [optional]
- 3. host requests IP address: "DHCP request" msg
- 4. DHCP server sends address: "DHCP ack" msg

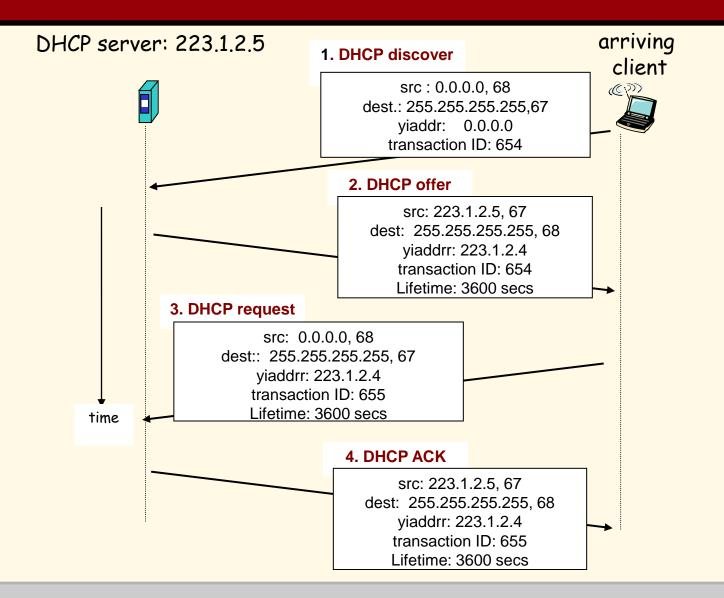


DHCP Client-Server Scenario





DHCP Client-Server Scenario





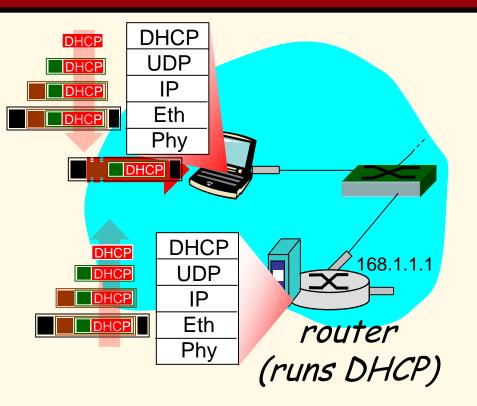
DHCP: More than IP address

DHCP can return more than just allocated IP address on subnet:

- address of first-hop router for client
- name and IP address of DNS sever
- network mask (indicating network versus host portion of address).



DHCP: Example

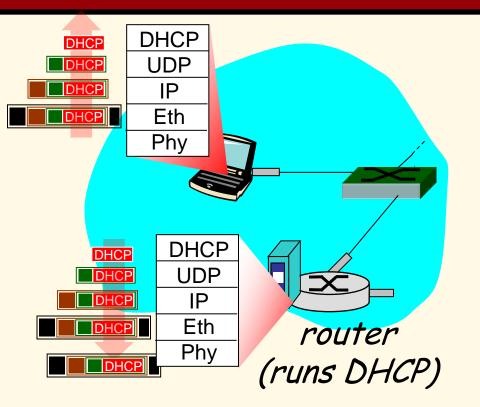


- connecting laptop needs its IP address, addr of firsthop router, addr of DNS server: use DHCP
- DHCP request encapsulated in UDP, encapsulated in IP, encapsulated in 802.1 Ethernet

Ethernet demux'ed to IP demux'ed, UDP demux'ed to DHCP



DHCP: Example



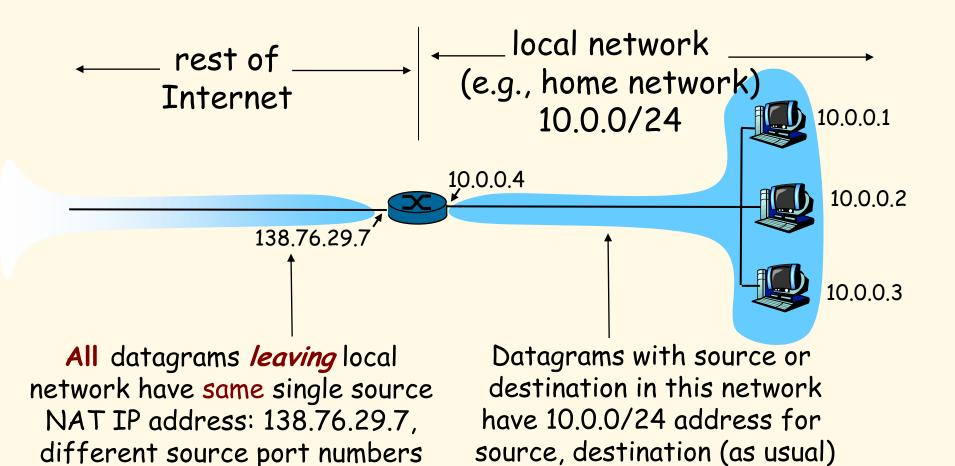
- DCP server formulates DHCP ACK containing client's IP address, IP address of first-hop router for client, name & IP address of DNS server
- encapsulation of DHCP server, frame forwarded to client, demux'ing up to DHCP at client.
- client now knows its IP address, name and IP address of DSN server, IP address of its first-hop router.



DHCP: Wireshark Output (home LAN)

Message type: Boot Request (1)	Message type: Boot Reply (2) Hardware type: Ethernet		
Hardware type: Ethernet request			
Hardware address length: 6	Hardware address length: 6		
Hops: 0	Hops: 0		
Transaction ID: 0x6b3a11b7	Transaction ID: 0x6b3a11b7		
Seconds elapsed: 0	Seconds elapsed: 0		
Bootp flags: 0x0000 (Unicast)	Bootp flags: 0x0000 (Unicast)		
Client IP address: 0.0.0.0 (0.0.0.0)	Client IP address: 192.168.1.101 (192.168.1.101)		
Your (client) IP address: 0.0.0.0 (0.0.0.0)	Your (client) IP address: 0.0.0.0 (0.0.0.0)		
Next server IP address: 0.0.0.0 (0.0.0.0)	Next server IP address: 192.168.1.1 (192.168.1.1)		
Relay agent IP address: 0.0.0.0 (0.0.0.0)	Relay agent IP address: 0.0.0.0 (0.0.0.0)		
Client MAC address: Wistron_23:68:8a (00:16:d3:23:68:8a)	Client MAC address: Wistron_23:68:8a (00:16:d3:23:68:8a)		
Server host name not given	Server host name not given		
Boot file name not given	Boot file name not given		
Magic cookie: (OK)	Magic cookie: (OK)		
Option: (t=53,l=1) DHCP Message Type = DHCP Request	Option: (t=53,I=1) DHCP Message Type = DHCP ACK		
Option: (61) Client identifier	Option: (t=54,I=4) Server Identifier = 192.168.1.1		
Length: 7; Value: 010016D323688A;	Option: (t=1,I=4) Subnet Mask = 255.255.255.0		
Hardware type: Ethernet	Option: (t=3,I=4) Router = 192.168.1.1		
Client MAC address: Wistron_23:68:8a (00:16:d3:23:68:8a)	Option: (6) Domain Name Server		
Option: (t=50,I=4) Requested IP Address = 192.168.1.101	Length: 12; Value: 445747E2445749F244574092;		
Option: (t=12,I=5) Host Name = "nomad"	IP Address: 68.87.71.226;		
Option: (55) Parameter Request List	IP Address: 68.87.73.242;		
Length: 11; Value: 010F03062C2E2F1F21F92B	IP Address: 68.87.64.146		
1 = Subnet Mask; 15 = Domain Name	Option: (t=15,I=20) Domain Name = "hsd1.ma.comcast.net."		
3 = Router; 6 = Domain Name Server			
44 = NetBIOS over TCP/IP Name Server			







- Motivation: local network uses just one IP address as far as outside world is concerned:
 - range of addresses not needed from ISP: just one IP address for all devices.
 - can change addresses of devices in local network without notifying outside world.
 - can change ISP without changing addresses of devices in local network.
 - devices inside local net not explicitly addressable, visible by outside world (a security plus).



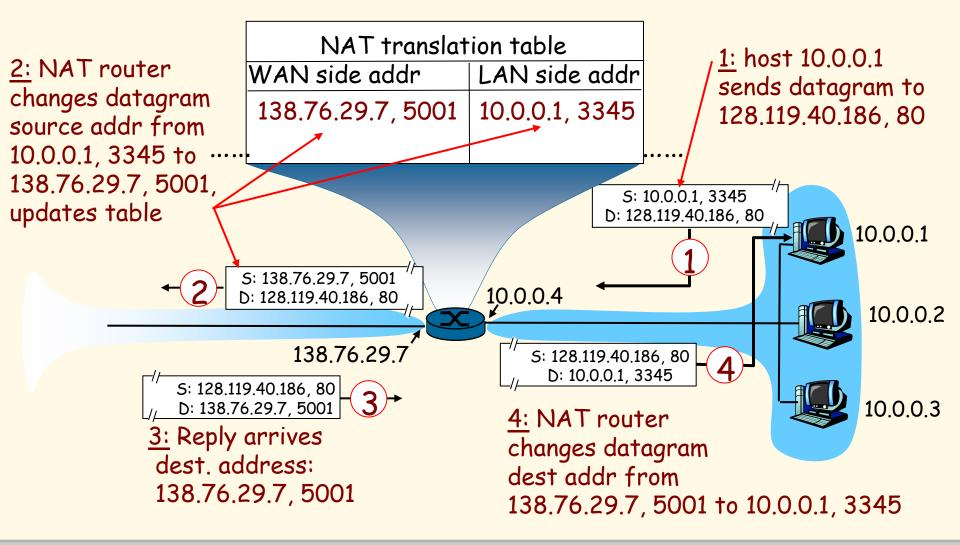
Implementation: NAT router must:

 outgoing datagrams: replace (source IP address, port #) of every outgoing datagram to (NAT IP address, new port #)

... remote clients/servers will respond using (NAT IP address, new port #) as destination address.

- remember (in NAT translation table) every (source IP address, port #) to (NAT IP address, new port #) translation pair
- incoming datagrams: replace (NAT IP address, new port #) in dest fields of every incoming datagram with corresponding (source IP address, port #) stored in NAT table.

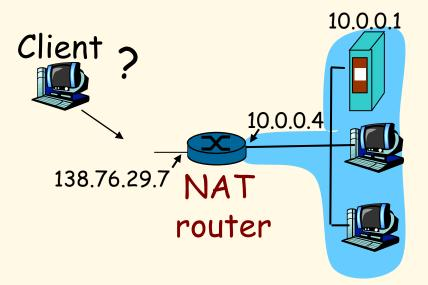






NAT Traversal Problem

- client wants to connect to server with address 10.0.0.1
 - server address 10.0.0.1 local to LAN (client can't use it as destination addr)
 - only one externally visible NATted address: 138.76.29.7
- Solution 1: statically configure NAT to forward incoming connection requests at given port to server
 - e.g., (123.76.29.7, port 2500) always forwarded to 10.0.0.1 port 25000



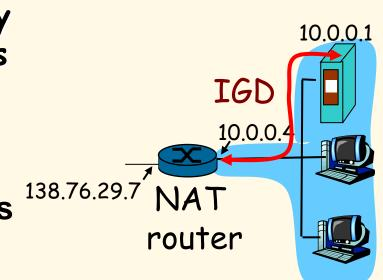


NAT Traversal Problem

- Solution 2: Universal Plug and Play (UPnP) Internet Gateway Device (IGD) Protocol. Allows NATted host to:
 - Iearn public IP address (138.76.29.7)

*add/remove port mappings
(with lease times)

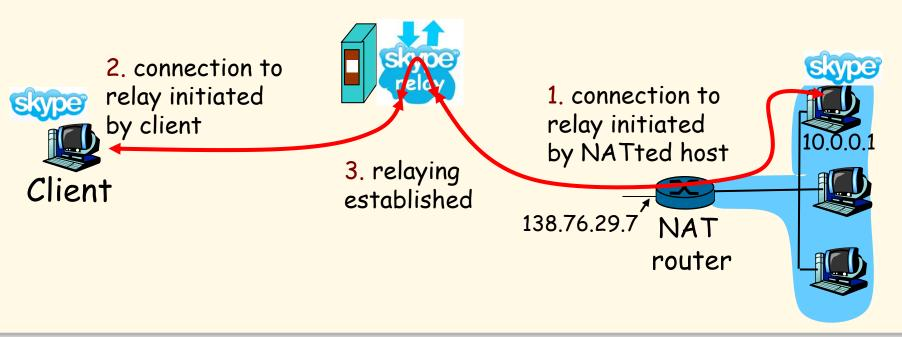
i.e., automate static NAT port map configuration





NAT Traversal Problem

- . Solution 3: relaying (used in Skype)
 - NATed client establishes connection to relay
 - External client connects to relay
 - relay bridges packets between to connections





Chapter 4: Network Layer

- . 4. 1 Introduction
- 4.2 Virtual circuit and datagram networks
- 4.3 What's inside a router
- 4.4 IP: Internet Protocol
 - Datagram format
 - IPv4 addressing
 - ICMP
 - IPv6

- 4.5 Routing algorithms
 - Link state
 - Distance Vector
 - Hierarchical routing
- 4.6 Routing in the Internet
 - RIP
 - OSPF
 - BGP
- 4.7 Broadcast and multicast routing

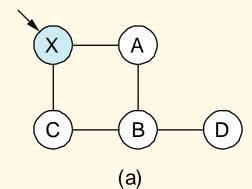


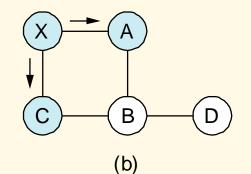
Link State Algorithm

- 1. Each router is responsible for meeting its neighbors and learning their names.
- Each router constructs a link state packet (LSP) which consists of a list of names and cost to reach <u>each of its neighbors</u>.
- 3. The LSP is transmitted to ALL other routers. Each router stores the most recently generated LSP from each other router.
- Each router uses complete information on the network topology to compute the shortest path route to each destination node.



Reliable Flooding





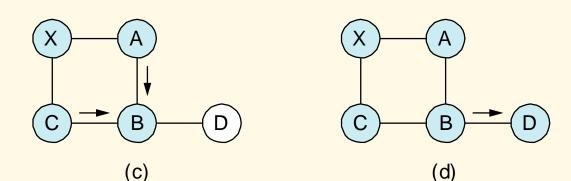


Figure 4.18 Reliable LSP Flooding

WPI

Computer Networks Network Layer

P&D slide

Reliable Flooding

- The process of making sure all the nodes participating in the routing protocol get a copy of the link-state information from all the other nodes.
- LSP contains:
 - Sending router's node ID
 - List of connected neighbors with the associated link cost to each neighbor
 - Sequence number
 - Time-to-live (TTL) {an aging mechanism}



Reliable Flooding

- First two items enable route calculation.
- Last two items make process reliable
 - ACKs and checking for duplicates is needed.
- Periodic Hello packets used to determine the demise of a neighbor.
- The sequence numbers are not expected to wrap around.
 - →this field needs to be large (64 bits) !!



A Link-State Routing Algorithm

Dijkstra's algorithm

- net topology, link costs known to all nodes
 - accomplished via "link state broadcast".
 - all nodes have same info.
- computes least cost paths from one node ('source") to all other nodes
 - gives forwarding table for that node.
- iterative: after k iterations, know least cost path to k destinations.

Notation:

- C(x,y): link cost from node
 x to y; = ∞ if not direct
 neighbors.
- D(v): current value of cost of path from source to destination v
- p(v): predecessor node along path from source to v
- N': set of nodes whose least cost path is definitively known.



Dijsktra's Algorithm [K&R]

- 1 *Initialization:*
- 2 N' = $\{u\}$
- 3 for all nodes v
- 4 if v adjacent to u
- 5 then D(v) = c(u,v)
- 6 else $D(v) = \infty$
- 7

8 **Loop**

- 9 find w not in N' such that D(w) is a minimum
- 10 add w to N'
- 11 update D(v) for all v adjacent to w and not in N':
- 12 D(v) = min(D(v), D(w) + c(w,v))
- 13 /* new cost to v is either old cost to v or known
- 14 shortest path cost to w plus cost from w to v */
- 15 until all nodes in N'

Dijkstra's Shortest Path Algorithm

Initially mark all nodes (except source) with infinite distance.

working node = source node

Sink node = destination node

While the working node is not equal to the sink

- 1. Mark the working node as permanent.
- 2. Examine all adjacent nodes in turn

If the sum of label on working node plus distance from working node to adjacent node is less than current labeled distance on the adjacent node, this implies a shorter path. Relabel the distance on the adjacent node and label it with the node from which the probe was made.

3. Examine all tentative nodes (not just adjacent nodes) and mark the node with the smallest labeled value as permanent. This node becomes the new working node.

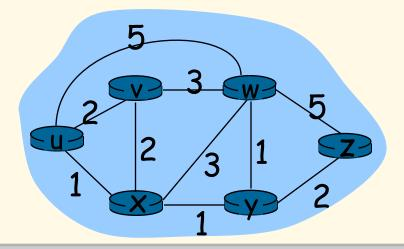
Reconstruct the path backwards from sink to source.

Tanenbaum



Dijkstra's Algorithm: Example

Step	N'	D(v),p(v)	D(w),p(w)	D(x),p(x)	D(y),p(y)	D(z),p(z)
0	u	2,u	5,u	1,u	∞	∞
1	UX 🔶	2,u	4,x		2,x	
2	UXV-	<u>2,u</u>	З,у			
3	uxyv 🗸		3,y			<u>4,y</u> 4,y
4	uxyvw 🔶					
5	uxyvwz 🔶					4,y

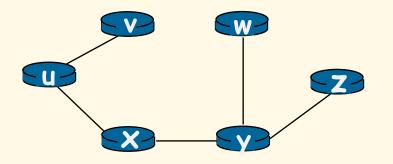




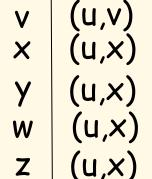
Computer Networks Network Layer

Dijkstra's Algorithm: Example (2)

Resulting shortest-path tree from u:



Resulting forwarding table in u: destination link





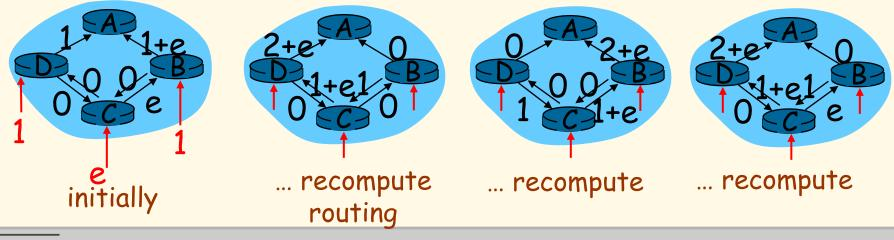
Dijkstra's Algorithm, Discussion

Algorithm complexity: n nodes

- each iteration: need to check all nodes, w, not in
- . n(n+1)/2 comparisons: O(n²)
- more efficient implementations possible: O(nlogn)

Oscillations possible:

• e.g., link cost = amount of carried traffic





Computer Networks Network Layer

- . 4. 1 Introduction
- 4.2 Virtual circuit and datagram networks
- 4.3 What's inside a router
- . 4.4 IP: Internet Protocol
 - Datagram format
 - IPv4 addressing
 - ICMP
 - IPv6

- 4.5 Routing algorithms
 - Link state
 - Distance Vector
 - Hierarchical routing
- 4.6 Routing in the Internet
 - RIP
 - OSPF
 - BGP
- 4.7 Broadcast and multicast routing



Hierarchical Routing

Our routing study thus far - idealization
 all routers identical
 network "flat"
 ... not true in practice

scale: with 200 million destinations:

- can't store all destinations in routing tables!
- routing table exchange would swamp links!

administrative autonomy

- internet = network of networks
- each network admin may want to control routing in its own network



Hierarchical Routing

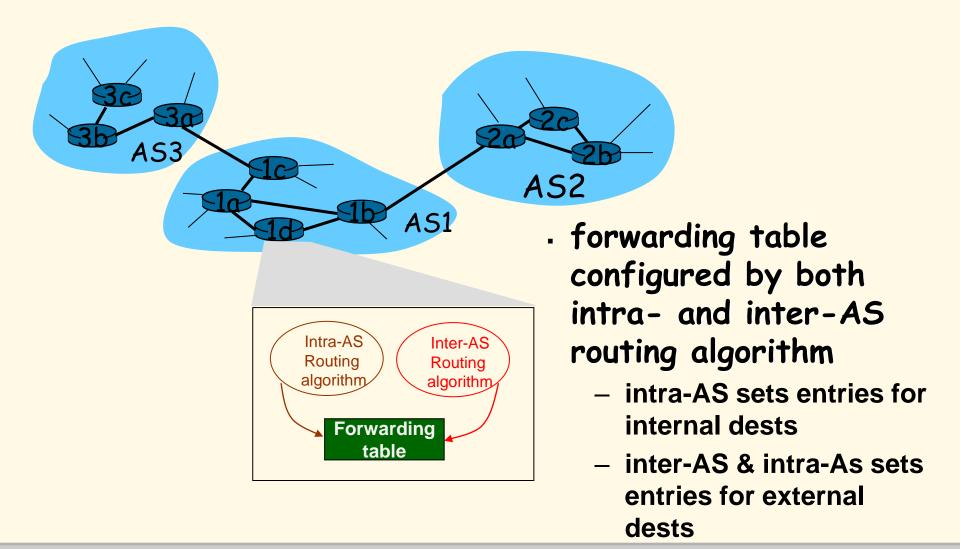
- aggregate routers into regions, "autonomous systems" (AS)
- routers in same AS run same routing protocol
 - "intra-AS" routing protocol
 - routers in different AS can run different intra-AS routing protocol

Gateway router

 Direct link to router in another AS



Interconnected AS's





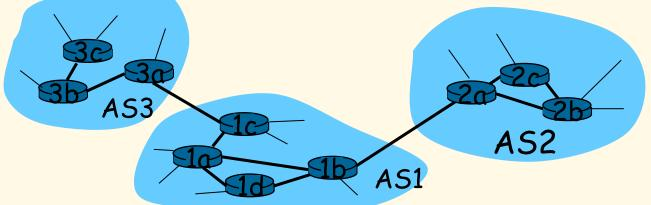
Inter-AS Tasks

- suppose router in AS1 receives datagram destined outside of AS1:
 - router should forward packet to gateway router, but which one?

AS1 must:

- learn which dests are reachable through AS2, which through AS3
- propagate this reachability info to all routers in AS1

Job of inter-AS routing!





- . 4. 1 Introduction
- 4.2 Virtual circuit and datagram networks
- 4.3 What's inside a router
- . 4.4 IP: Internet Protocol
 - Datagram format
 - IPv4 addressing
 - ICMP
 - IPv6

- 4.5 Routing algorithms
 - Link state
 - Distance Vector
 - Hierarchical routing
- 4.6 Routing in the Internet
 - RIP
 - OSPF
 - BGP
- 4.7 Broadcast and multicast routing



Intra-AS Routing

- also known as Interior Gateway Protocols (IGP)
- most common Intra-AS routing protocols:
 - RIP: Routing Information Protocol
 - OSPF: Open Shortest Path First
 - IGRP: Interior Gateway Routing Protocol (Cisco proprietary)



- . 4. 1 Introduction
- 4.2 Virtual circuit and datagram networks
- 4.3 What's inside a router
- . 4.4 IP: Internet Protocol
 - Datagram format
 - IPv4 addressing
 - ICMP
 - IPv6

- 4.5 Routing algorithms
 - Link state
 - Distance Vector
 - Hierarchical routing
- 4.6 Routing in the Internet
 - RIP
 - OSPF
 - BGP
- 4.7 Broadcast and multicast routing



Routing Information Protocol (RIP)

- RIP had widespread use because it was distributed with BSD Unix in "routed", a router management daemon in 1982.
- RIP most used Distance Vector protocol.
 RFC1058 in June 1988
- Runs over UDP.
- . Metric = hop count
- BIG problem is max. hop count =16
 - → RIP limited to running on small networks (or AS's that have a small diameter)!!



Routing Information Protocol (RIP)

	From router A to subnets:	
	destination	<u>hops</u>
	u	1
	V	2
	W	2
×	×	3
Z	У	3
	Z	2

- Sends DV packets every 30 seconds (or faster) as Response Messages (also called advertisements).
- each advertisement: list of up to 25 destination subnets within AS.
- . Upgraded to RIPv2



RIP Packets

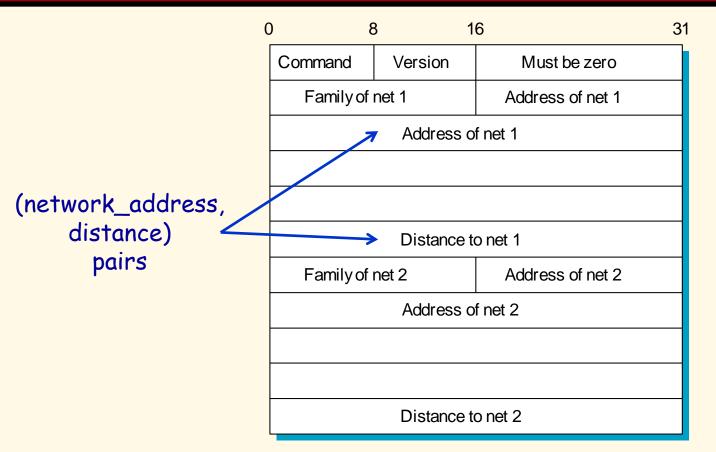


Figure 4.17 RIP Packet Format



Computer Networks Network Layer

P&D slide

OSPF (Open Shortest Path First)

- . "open": publicly available
- uses Link State algorithm
 - LS packet dissemination
 - topology map at each node
 - route computation using Dijkstra's algorithm.
- OSPF advertisement carries one entry per neighbor router.
- advertisements disseminated to entire AS (via flooding)
 - carried in OSPF messages directly over IP (rather than TCP or UDP.

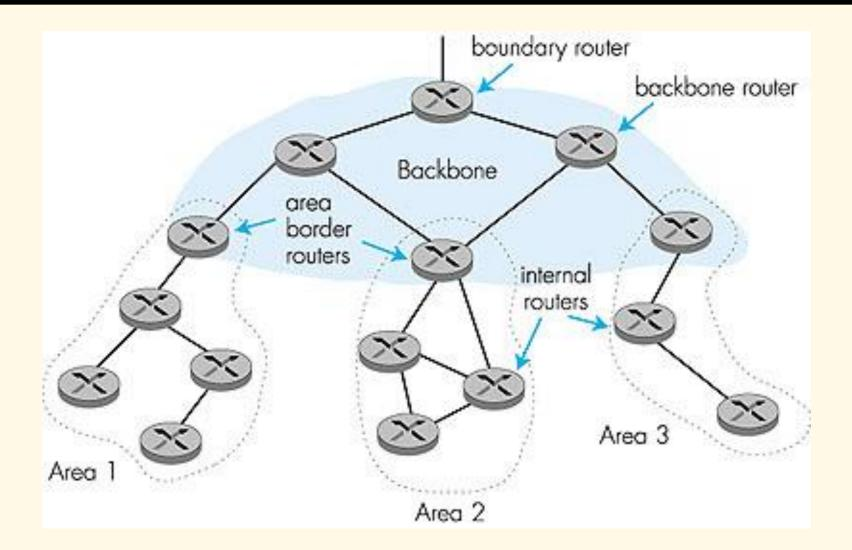


OSPF "Advanced" Features (not in RIP)

- security: all OSPF messages authenticated (to prevent malicious intrusion).
- multiple same-cost paths allowed (only one path in RIP).
- For each link, multiple cost metrics for different TOS (e.g., satellite link cost set "low" for best effort; high for real time).
- . integrated uni- and multicast support:
 - Multicast OSPF (MOSPF) uses same topology data base as OSPF.
- hierarchical OSPF in large domains.



Hierarchical OSPF





Computer Networks Network Layer

Hierarchical OSPF

- two-level hierarchy: local area, backbone.
 - Link-State Advertisements (LSAs) only in area
 - each nodes has detailed area topology; only know direction (shortest path) to nets in other areas.
- <u>area border routers</u>: "summarize" distances to nets in own area, advertise to other Area Border routers.
- <u>backbone routers</u>: run OSPF routing limited to backbone.
- boundary routers: connect to other AS's.



OSPF LSA Types

- Router link advertisement [Hello message]
- 2. Network link advertisement
- 3. Network summary link advertisement
- AS border router's summary link advertisement
- 5. AS external link advertisement



- . 4. 1 Introduction
- 4.2 Virtual circuit and datagram networks
- 4.3 What's inside a router
- . 4.4 IP: Internet Protocol
 - Datagram format
 - IPv4 addressing
 - ICMP
 - IPv6

- 4.5 Routing algorithms
 - Link state
 - Distance Vector
 - Hierarchical routing
- 4.6 Routing in the Internet
 - RIP
 - OSPF
 - BGP
- 4.7 Broadcast and multicast routing



Internet Inter-AS routing: BGP

- BGP (Border Gateway Protocol): the de facto standard
- BGP provides each AS a means to:
 - 1.Obtain subnet reachability information from neighboring ASs.
 - 2.Propagate reachability information to all AS-internal routers.
 - 3. Determine "good" routes to subnets based on reachability information and policy.
- allows subnet to advertise its existence to rest of Internet: "I am here!"



Network Layer Summary

- . IP Issues
 - Fragmentation, addressing, subnets
- DHCP
- Network Address Translation (NAT)
- . Link State Routing
 - Reliable Flooding
 - Dikjstra's Algorithm
- Hierarchical Routing
- . RIP, OSPF, BGP

