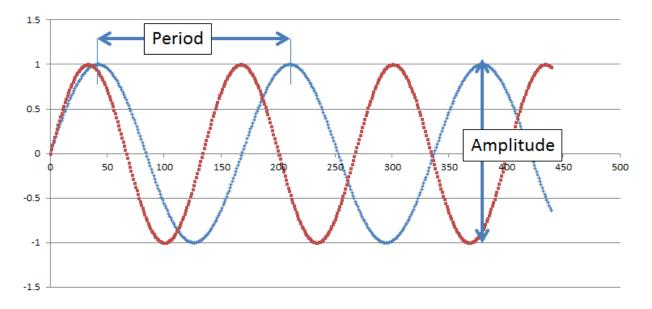
# HW3: CS 110X C 2014

Note: This homework (and all remaining homework assignments) is a **partner homework** and must be completed by each partner pair. When you complete this assignment, you must not share your answers with any other student. Only one person from a partner pair needs to submit the assignment, but make sure that you submit before the deadline!

### **Domain Information**

Sound is a traveling longitudinal wave which is an oscillation of pressure. An individual wave is defined by its period (the distance in time between two high points) and amplitude (the total distance vertically from the highest point to the lowest point. The amplitude represents the energy of the wave or its "loudness". For this assignment assume that all wave forms are normalized between [-1, 1].

The human ear interprets a sound wave by converting it into a musical pitch (or note). Each musical note corresponds to a specific frequency which is measured in hertz, or the number of complete cycles per second of a periodic phenomenon (in this case, the sound wave). Numerous studies have demonstrated that the range of hearing for an infant child is 20 Hertz to 20,000 Hertz. The middle C Tone on a piano keyboard is tuned to the frequency of 261.626 Hertz, which is well within this range. See <u>Wikipedia</u> <u>entry on piano frequencies</u> for additional frequency values. If you were to sample this sound wave 44,100 times per second, then you would compute 44,100 individual values, of which the first 450 are shown below in the blue time series. The horizontal axis (t-axis) represents time, while the vertical y-axis represents the energy contained in the wave at time t.



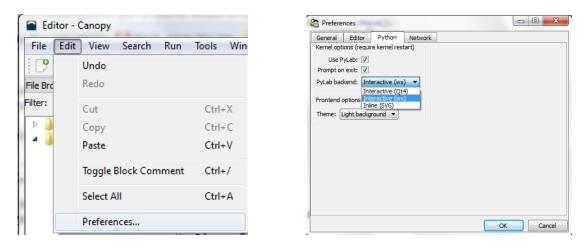
To interpret the above blue sound wave you need to know the sampling rate and the time when the blue sound wave completes a full period. The blue wave period is about 169 time units. Since there are

44,100 total samples, the computed frequency of the blue wave is 44100/169 or 260.95, which is very close to the middle C Tone stated earlier.

In the same graph above a second red sound wave is plotted, which represents the tone when playing the E key just above middle C. Based on a period of 135 time units, its frequency is computed to be 326.66 which is very close to its actual value of 329.628.

#### **Canopy Issues**

If you are running Canopy then you have to make a small configuration change for this homework to work properly. From within the Canopy Editor, select menu item **Edit | Preferences...**.



Then in the Preferences window, select the **Python** tab and be sure that **PyLab backend** is set to "Interactive (wx)". I have tested this on Windows and on a MacBook.

# **Homework Instructions**

This Homework has **seven** questions.

For each question be sure you understand exactly the format of the output that is requested. You will lose points if you do not exactly follow the format of the output for the individual questions. Should you have any questions, be sure to post on the HW3 discussion forum.

Q1	Demonstrate if statement use
	Write a function isLeapYear(year) that returns a Boolean value if the given year is
Skills	a leap year. Find the information for this computation on the associated Wikipedia
CS-1	page.
CS-3	
PF-3	You can assume that year is an integer greater than 1970.
	Your function must return a Boolean value.
Sample Output	<pre>&gt;&gt;&gt; isLeapYear(2014)</pre>
in IDLE	False
Sample Output	<pre>In[1]: isLeapYear(2016)</pre>
in Canopy	Out[1]: True

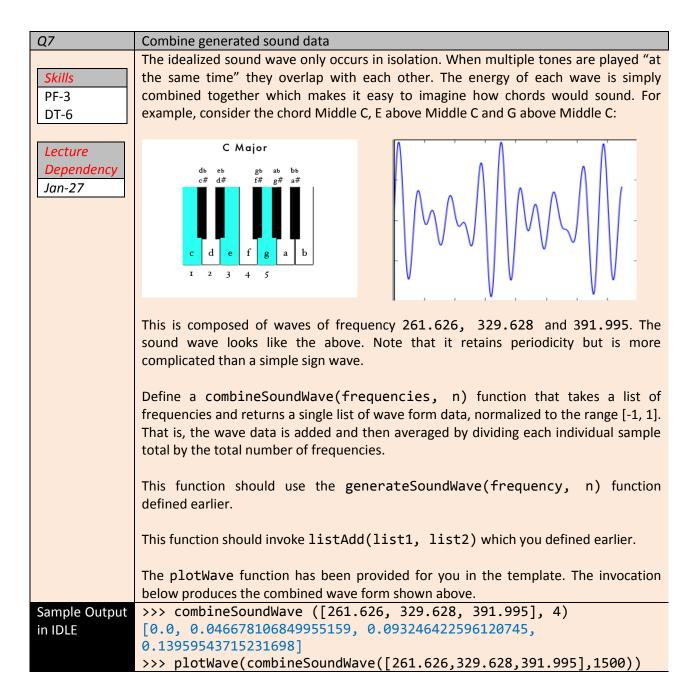
Q2	Demonstrate knowledge of for loop using indexing
Skills PF-3 DT-9 CS-5 CS-9 Lecture Dependency Jan-30	<pre>Write a function listAdd(list1, list2) that takes two lists of equal length containing numeric values and returns a new list that represents their numeric addition. Note that list1 and list2 must not be changed by listAdd. listAdd([1,2], [9,5]) must return [10,7] because 1+9=10 and 2+5 = 7. Note that you must not invoke any method from numpy to solve this problem. You will find the repetition operator for lists useful in this function (as mentioned in lecture on Jan-30)</pre>
Sample Output in IDLE Sample Output in Canopy	<pre>&gt;&gt;&gt; listAdd([1, 2, 4], [8, 3, 7]) [9, 5, 11] In[1]: listAdd([1,2], [6,7]) Out[1]: [7, 9]</pre>

Q3	Demonstrate knowledge of <b>if</b> statement, <b>else</b> , <b>elif</b> , definite <b>for</b> loop
	The game of <u>Fizz Buzz</u> is a group word game used to explain division. Players take turns
Skills	starting with 1 to count incrementally, replacing any number divisible by three with
CS-1	the word "Fizz" and any number divisible by five with the word "Buzz". If the
CS-2	corresponding number is divisible by both 3 and 5, then replace with the combined
CS-3	word "Fizz Buzz".
CS-9	
DT-6	Define a function fizzBuzz(n) that returns a list of string literals containing the first
SM-2	n responses in this game.
Lecture	Note that all values in the returned list are string literals.
Dependency	
Jan-30	You will find the modulo operator (%) useful in this function, as mentioned in lecture
	on Jan-30.
Sample Output	
in IDLE	['1', '2', 'Fizz', '4', 'Buzz', 'Fizz', '7', '8', 'Fizz',
	'Buzz', '11', 'Fizz', '13', '14', 'Fizz Buzz', '16']
Sample Output	
in Canopy	Out[1]: ['1', '2', 'Fizz']

Q4	Demonstrate if and for loop
Skills	In mathematics, an <u>arithmetic sequence</u> is a sequence of numbers such that the difference between the consecutive terms is constant. For instance, the sequence 5, 7,
PF-3	9, 11, 13, 15 is an arithmetic progression with common difference of 2 that starts at
DT-6	5.
Lecture Dependency Jan-24	A sequence is uniquely determined by $a_0$ (starting value), $d$ (the common difference) and $n$ (the number of terms). You are to write a Python function that determines whether a list ( <b>containing 3 or more values</b> ) is an arithmetic sequence.
	Define a function isArithmeticSequence(values) that returns a Boolean value True if the list of values is an arithmetic sequence or False if it is not.
Sample Output	>>> isArithmeticSequence ([5, 7.5, 10.0, 12.5, 15.0, 17.5, 20.0])
in IDLE	True
Sample Output in Canopy	<pre>In[1]: isArithmeticSequence([6, 7, 8, 10]) Out[1]: False</pre>

Q5	Demonstrate knowledge of <b>if</b> statement, <b>else</b> , definite <b>for</b> loop
	There are seven days of the week. Let's consider Sunday to be weekday 0, Monday to
Skills	be weekday 1, (and so on until) Saturday to be weekday 6.
CS-1	
CS-2	If you know the day of the week for January 1 <sup>st</sup> in any given year, then you should be
CS-3	able to compute the day of the week for any date in that year. In the template solution
CS-9	the following function is provided for you which <b>returns</b> an integer representing the
DT-6	day of the week for January 1 <sup>st</sup> in the given year (either 0, 1, 2, 3, 4, 5 or 6).
SM-2	
	<pre>def januaryFirst(year):</pre>
Lecture	year = year - 1
Dependency	return (year + year/4 - year/100 + year/400 + 1) % 7
Jan-30	Write a date(month, day, year) function that returns a string literal "DOW
	Month DD YYYY" where DOW is the valid day of the week, Month is the English name
	for the month, and DD and YYYY represent the day and year.
	You can assume that the parameters reflect only valid days, for example, that when
	asked for a February 29 <sup>th</sup> the year will always be a leap year; also, no one will ever
	ask for the 33 <sup>rd</sup> of a month, or the 31 <sup>st</sup> of September.
	You will find it useful to create several lists representing key concepts such as: the
	number of days in each of the twelve months, the names of the 12 months, the names
	of the seven week days.
	You will also use the isLeapYear(year) function defined earlier. You will find the
	modulo operator (%) useful in this function, as mentioned in lecture on Jan-30.
	Helpful Hint: To understand how to solve this problem, try to work the answer out
	manually for a date of your choosing. You might want to write down the steps before
	beginning the coding.
Sample Output	>>> date (1, 29, 2014)
in IDLE	'Wednesday January 29 2014'
Sample Output	In[1]: date(7, 3, 2016)
in Canopy	Out[1]: 'Sunday July 3 2016'

Q6	Demonstrate computational ability
Skills PM-7 DT-6	Returning to the sound wave mentioned at the beginning of this homework, you are now going to generate some sound wave data. Assuming a sampling rate of 44,100 samples per second (the industry standard) every second of audio has 44,100 individual samples, where each sample is a real number in the range [-1, 1].
Lecture	For this assignment you are to generate a sound wave containing just a single tone. For example, the <u>Middle C tone of the piano scale</u> has frequency = 261.626 Hertz.
Dependency Jan-27	You will assume that the amplitude of the sound wave is 2 (that is, the sound wave ranges from values of $-1$ to $+1$ ) and you can generate this data using the built-in math.sin(x) function, as well as the math.pi constant.
	Define a generateSoundWave(frequency, n) function that returns a list of $n$ values, each representing a sample of the sound wave over time, assuming a sampling rate of 44,100 samples per second. To do this, recognize that at time unit $t_i$ the value of the idealized sound wave of that frequency is equal to
	$f(t_i) = \sin(2 * \pi * t_i * frequency)$
	The function must <b>return</b> a list containing $n$ real numbers representing the values of the sound wave sampled at discrete times $t_i$ . Note that $t_i = i/44100.0$ for values of $i$ in the range (0, $n$ ).
	BE CAREFUL NOT TO OUTPUT LARGE LISTS TO THE CONSOLE BECAUSE THAT WILL FREEZE YOUR IDLE/CANOPY INSTANCES. IF THIS HAPPENS YOU HAVE TO TERMINATE THE APPLICATION AND START AGAIN.
	Hint: The description of this question is much longer than the code itself!
Sample Output in IDLE	<pre>&gt;&gt;&gt; generateSoundWave(261.626, 10) [0.0, 0.03726675716643086, 0.07448173986101789, 0.11159324554186605, 0.14854971542704604, 0.18529980612488656, 0.22179246096502583, 0.25797698093112376, 0.2938030950966868, 0.32922103046615064]</pre>
Sample Output in Canopy	<pre>In[1]: generateSoundWave (329.628, 5) Out[1]: [0.0, 0.0469467696588042, 0.09379001160049445, 0.1404264264088237, 0.18675317076582615]</pre>



## How To Get Started On This Assignment

A template HW3.py file is provided to you with some sample functions already provided.

Much of the work for this assignment will be spent trying to understand the domain of sound waves and writing the appropriate Python code. In many ways, that is as it should be! The job of a programmer is more than learning a particular syntax. You need to know how to produce code relevant for a specific problem. Sometimes the code you write is only 5 lines of code (but it will be just the right five lines of code).

Submit your HW3.py file using the web-based turnin system. As we have mentioned in class, only one of the team members needs to submit the assignment. But just make sure that something gets submitted!

# **Change Log**

1. Nothing yet...