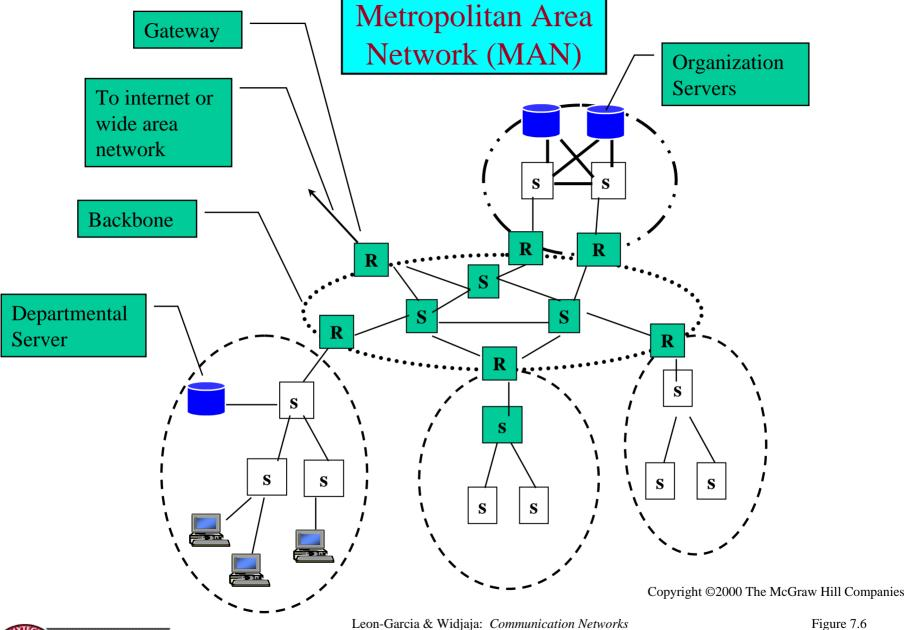
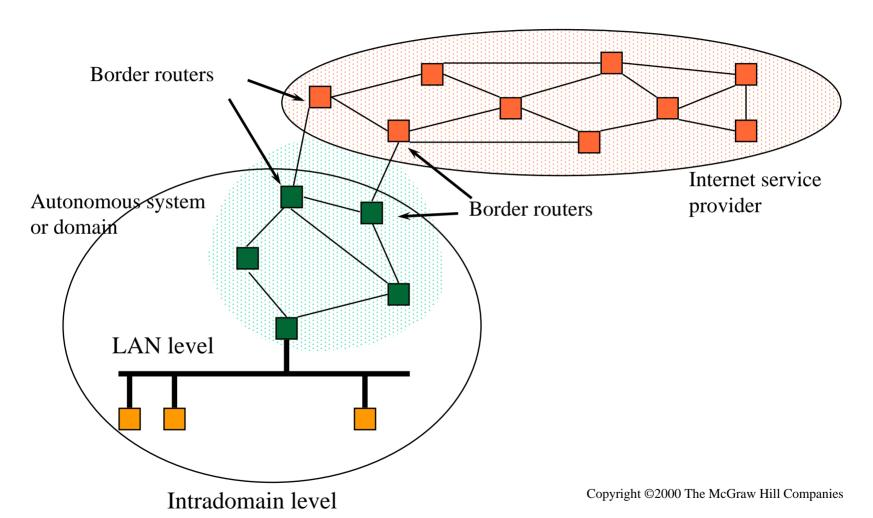
Routing



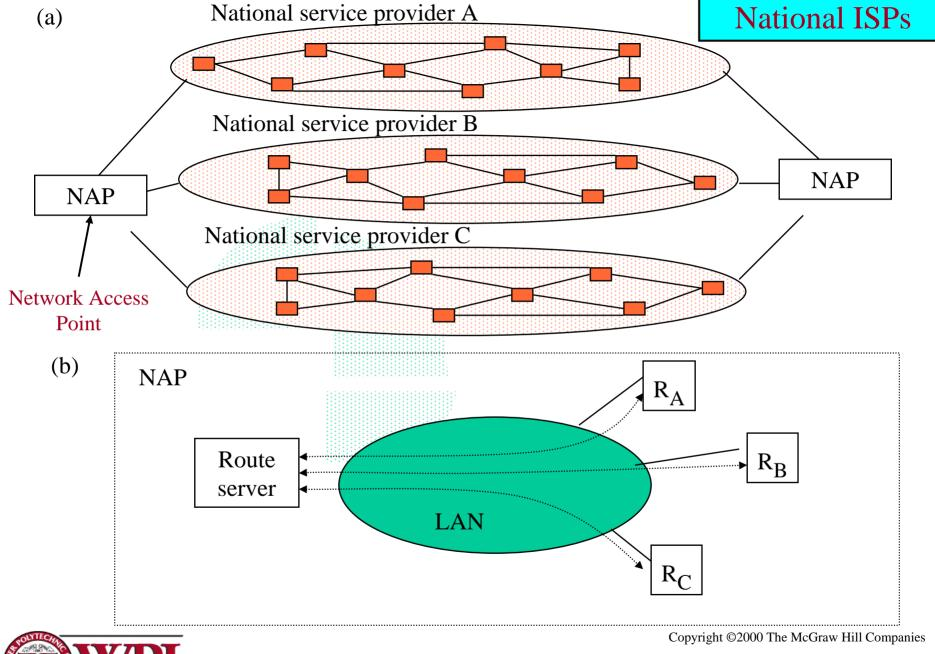


Wide Area Network (WAN)

Interdomain level



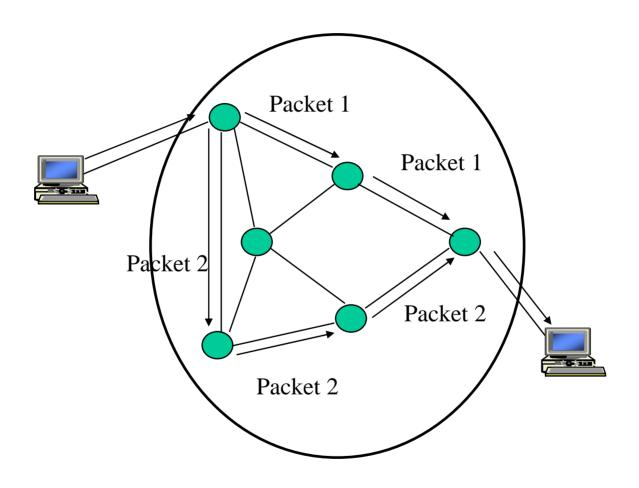




Advanced Computer Networks: Routing

4

Datagram Packet Switching



Copyright ©2000 The McGraw Hill Companies

Leon-Garcia & Widjaja: Communication Networks

Figure 7.15



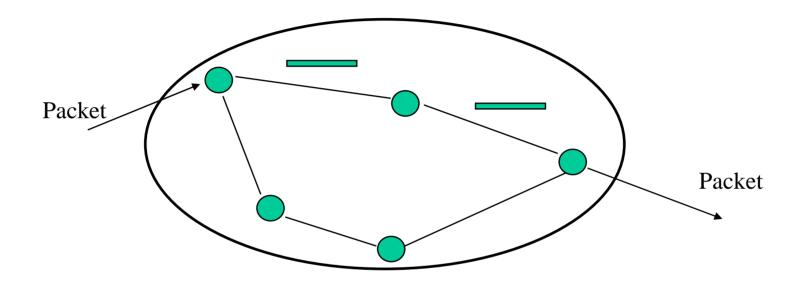
Datagram Network Routing Table

Destination address	Output port	
0785	7	
1345	12	
1566	6	
2458	12	

Copyright ©2000 The McGraw Hill Companies



Virtual Circuit Network



Copyright ©2000 The McGraw Hill Companies

Leon-Garcia & Widjaja: Communication Networks





Virtual Circuit Network Routing Table

	Identifier	Output port	Next identifier
	12	13	44
Entry for pooksts			
Entry for packets with identifier 15	→ 15	15	23
	27	13	16
	58	7	34

WPI

Copyright ©2000 The McGraw Hill Companies

Routing

- Routing algorithm:: that part of the Network Layer responsible for deciding on which output line to transmit an incoming packet.
- Remember: For virtual circuit subnets the routing decision is made ONLY at set up.
- Algorithm properties:: correctness, simplicity, robustness, stability, fairness, optimality, and scalability.



Routing Classification

Adaptive Routing

- based on current measurements of traffic and/or topology.
- 1. centralized
- 2. isolated
- 3. distributed

Non-Adaptive Routing

 routing computed in advance and off-line

- 1. flooding
- 2. static routing using shortest path algorithms



Flooding

- *Pure flooding* :: every incoming packet to a node is sent out on every outgoing line.
 - Obvious adjustment do not send out on arriving link (assuming full-duplex links).
 - The routing algorithm can use a hop counter (e.g., TTL) to dampen the flooding.
 - Selective flooding:: only send on those lines going "approximately" in the right direction.



Shortest Path Routing

- 1. Bellman-Ford Algorithm [Distance Vector]
- 2. Dijkstra's Algorithm [Link State]

What does it mean to be the shortest (or optimal) route?

Choices:

- a. Minimize the number of hops along the path.
- b. Minimize mean packet delay.
- c. Maximize the network throughput.



Metrics

- Set all link costs to 1.
 - Shortest hop routing.
 - Disregards delay.
- Measure the number of packets queued.
 - Did not work well.
- Timestamp ArrivalTime and DepartTime* and use link-level ACK to compute:

* Reset after retransmission



Metrics

- Unstable under heavy link load.
- Difficulty with granularity of the links.
- Revised ARPANET routing metric:
 - Compress dynamic range of the metric
 - Account for link type
 - Smooth variation of metric with time:
 - Delay transformed into link utilization
 - Utilization was averaged with last reported utilization.
 - Hard limit set on how much the metric could change per measurement cyle.



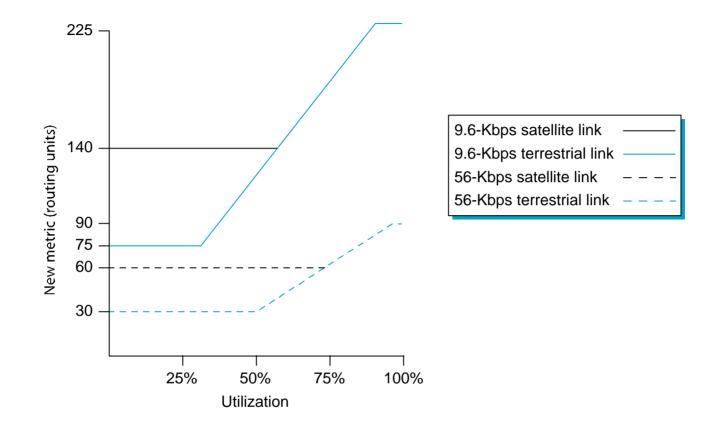


Figure 4.22 Revised ARPANET routing metric versus link utilization

P&D slide



Dijkstra's Shortest Path Algorithm

Initially mark all nodes (except source) with infinite distance.

working node = source node

Sink node = destination node

While the working node is not equal to the sink

- 1. Mark the working node as permanent.
- 2. Examine all adjacent nodes in turn

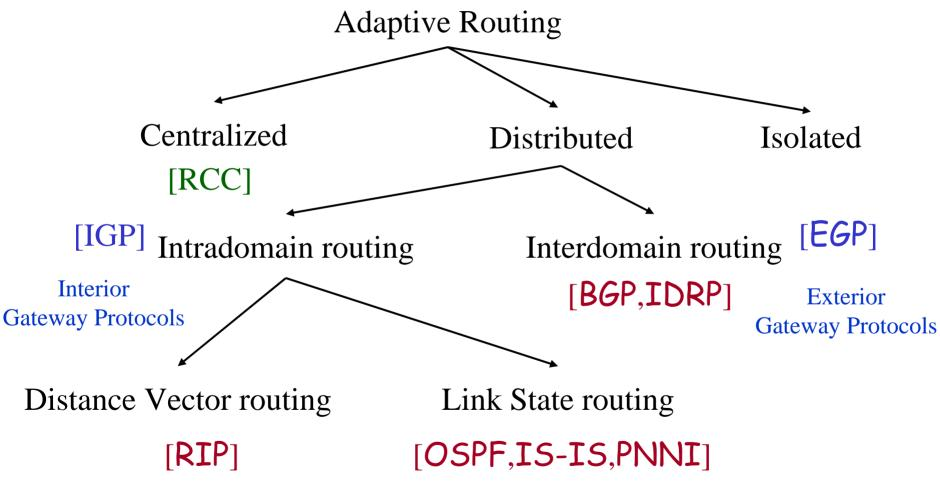
If the sum of label on working node plus distance from working node to adjacent node is less than current labeled distance on the adjacent node, this implies a shorter path. Relabel the distance on the adjacent node and label it with the node from which the probe was made.

3. Examine all tentative nodes (not just adjacent nodes) and mark the node with the smallest labeled value as permanent. This node becomes the new working node.

Reconstruct the path backwards from sink to source.



Internetwork Routing [Halsall]





Adaptive Routing

Basic functions:

- 1. Measurement of pertinent network data.
- 2. Forwarding of information to where the routing computation will be done.
- 3. Compute the routing tables.
- 4. Convert the routing table information into a routing decision and then dispatch the data packet.



Adaptive Routing

Design Issues:

- 1. How much overhead is incurred due to gathering the routing information and sending *routing packets?*
- 2. What is the time frame (i.e, the frequency) for sending *routing packets* in support of adaptive routing?
- 3. What is the **complexity** of the routing strategy?



Distance Vector Routing

• Historically known as the *old* ARPANET routing algorithm {or known as *Bellman-Ford algorithm*}.

Basic idea: each network node maintains a Distance Vector table containing the *distance* between itself and <u>ALL possible destination nodes</u>.

• Distances are based on a chosen metric and are computed using information from the **neighbors**' distance vectors.

Metric: usually hops or delay



Distance Vector Routing

Information kept by DV router:

- 1. each router has an ID
- 2. associated with each link connected to a router, there is a link cost (static or dynamic).

Distance Vector Table Initialization

Distance to itself = 0

Distance to ALL other routers = infinity number



Distance Vector Algorithm [Perlman]

- 1. A router transmits its **distance vector** to <u>each of its</u> <u>neighbors</u> in a routing packet.
- 2. Each router receives and saves the most recently received **distance vector** from each of its neighbors.
- 3. A router **recalculates** its distance vector when:
 - a. It receives a **distance vector** from a neighbor containing different information than before.
 - b. It discovers that a link to a neighbor has gone down (i.e., a topology change).
- The DV calculation is based on minimizing the cost to each destination.



Distance Vector Routing

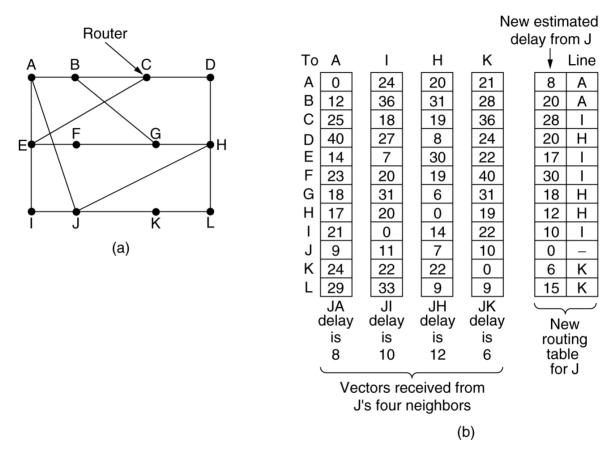


Figure 5-9.(a) A subnet. (b) Input from A, I, H, K, and the new routing table for J.



Routing Information Protocol (RIP)

- RIP had widespread use because it was distributed with BSD Unix in "routed", a router management daemon.
- **RIP** is the most used Distance Vector protocol.
- RFC1058 in June 1988.
- Sends packets every 30 seconds or faster.
- Runs over UDP.
- Metric = hop count
- BIG problem is max. hop count =16
 - → RIP limited to running on small networks!!
- Upgraded to RIPv2



Command Version Must be zero Address of net 1

16

31

8

(network_address, distance) pairs

0

Family of net 1 Address of net 1 Distance to net 1 Family of net 2 Address of net 2 Address of net 2 Distance to net 2

Figure 4.17 RIP Packet Format

P&D slide



Link State Algorithm

- 1. Each router is responsible for meeting its neighbors and learning their names.
- 2. Each router constructs a link state packet (LSP) which consists of a list of neighbors' names and the cost to reach each neighbor.
- 3. The LSP is transmitted to ALL other routers. Each router stores the most recently generated LSP from each other router.
- 4. Each router uses complete information on the network topology to compute the **shortest path route** to each destination node.



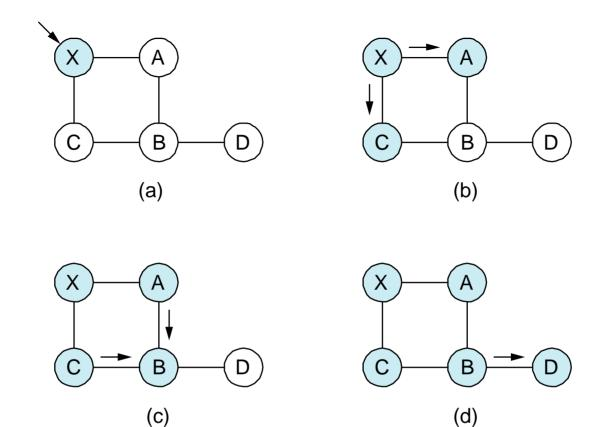


Figure 4.18 Reliable LSP Flooding

P&D slide



Reliable Flooding

- The process of making sure all the nodes participating in the routing protocol get a copy of the link-state information from all the other nodes.
- LSP contains:
 - Sending router's node ID
 - List connected neighbors with the associated link cost to each neighbor
 - Sequence number
 - Time-to-live



Reliable Flooding

- First two items enable route calculation
- Last two items make process reliable
 - ACKs and checking for duplicates is needed.
- Periodic Hello packets used to determine the demise of a neighbor.
- The sequence numbers are not expected to wrap around.
 - => field needs to be large (64 bits)



Open Shortest Path First (OSPF)

- Provides for authentication of routing messages.
 - 8-byte password designed to avoid misconfiguration.
- Provides additional hierarchy
 - Domains are partitioned into areas.
 - This reduces the amount of information transmitted in packet.
- Provides load-balancing via multiple routes.



Open Shortest Path First (OSPF)

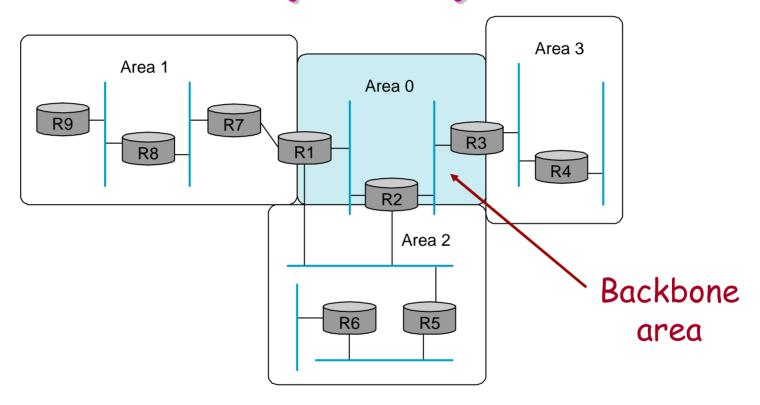


Figure 4.32 A Domain divided into Areas

P&D slide



Open Shortest Path First (OSPF)

- OSPF runs *on top of* IP, i.e., an OSPF packet is transmitted with IP data packet header.
- Uses Level 1 and Level 2 routers
- Has: backbone routers, area border routers, and AS boundary routers
- LSPs referred to as LSAs (Link State Advertisements)
- Complex algorithm due to **five** distinct LSA types.



OSPF Terminology

Internal router :: a level 1 router.

Backbone router :: a level 2 router.

Area border router (ABR) :: a backbone router that attaches to more than one area.

AS border router :: (an interdomain router), namely, a router that attaches to routers from other ASs across AS boundaries.



OSPF LSA Types

- 1. Router link advertisement [Hello message]
- 2. Network link advertisement
- 3. Network summary link advertisement
- 4. AS border router's summary link advertisement
- 5. AS external link advertisement



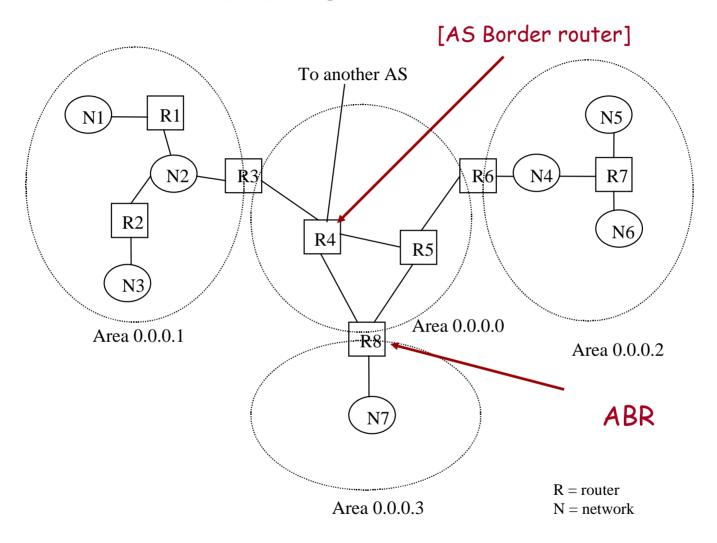
Indicates LSA type

Figure 4.21 OSF Type 1 Link-State Advertisement

P&D slide



OSPF Areas



Copyright ©2000 The McGraw Hill Companies

Leon-Garcia & Widjaja: Communication Networks

Figure 8.33



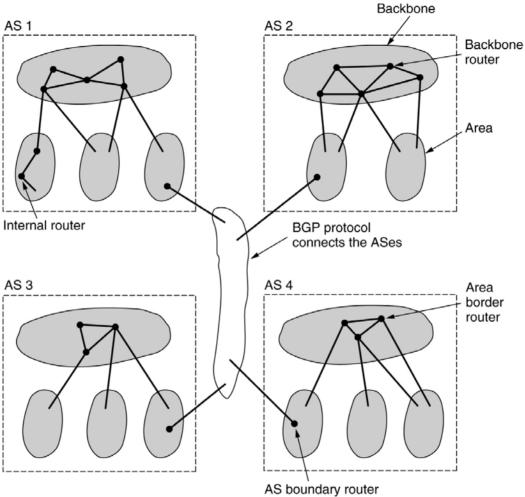


Figure 5-65. The relation between ASes, backbones, and areas in OSPF.

Tanenbaum slide



Border Gateway Protocol (BGP)

- The replacement for EGP is BGP. Current version is BGP-4.
- BGP assumes the Internet is an arbitrary interconnected set of AS's.
- In interdomain routing the goal is to find ANY path to the intended destination that is loop-free. The protocols are more concerned with reachability than optimality.



Source Routing

