CS 563 Advanced Topics in Computer Graphics *Textures – Image, Solid and Procedural*

by Alex White

Outline

Image Textures

- MIP Map
- Filter Methods

Solid and Procedural Textures


- Avoiding Aliasing
- Averaging
- Supersampling

Image Textures

- Images are used to enhance objects
- Unit name: Texels
- Texture images ambiguously termed "texture maps"

Texture Mapped Images





Physically Based Rendering - Figure 11.8

Wikipedia

PBRT Implementation

- Image maps = lots of memory
 - Why especially in default for PBRT?
- Texture caching alleviates some load
 - However...the filter parameters must match
- Implemented in PBRT as ImageTexture class
- Give it filename and three simple parameters
- If it cannot open or read the file, a map with a single sample of 1 is created

PBRT Implementation

- ImageTexture::Evaluate handles the coordinate transformation
- Takes a DifferentialGeometry
- Uses _____Mapping2D::Map
- Computes s,t and associated partial derivatives
- Performs lookup on the created MIP Map
- Returns a value for that point

MIP Map

- The guts of Image Textures
- Handles reconstruction and filtering
- Trivia: MIP from Latin "multum in parvo"
- Texture sampling vs. image (geometry) sampling
 - No ray tracing required
 - Only an array lookup
 - Highest frequency already known
 - No surprises

Prefiltering


- Many more texels than texture space sampling rate
- However, this sampling rate varies spatially
- No single prefilter fits all

00000000000000 00000/00000000 😪 (s,t) 00000 0000 U 000/000000000 00000000000000 0000000 (dsdx,dtdx) 0000

Figure 11.9

MIP Maps Ease the Pain

- MIP Map creates an *image pyramid*
- Instead of filtering over 50+ samples per ray
- Store images (each as ¼ size)

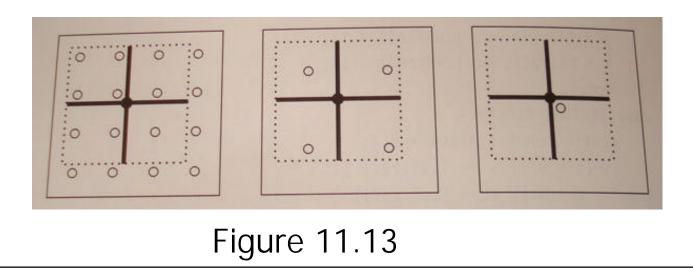


MIP Map Setup

- Image dimensions need to be a power of 2
- What do we do?
 - Upsample (Lanczos works well)
 - Important not to lose information
 - Since a continuous function, we can reconstruct effectively
- Get scaled images using a lowly box filter
 - Average the 4 texels from more detailed level
- Store in memory-access-efficient BlockedArray

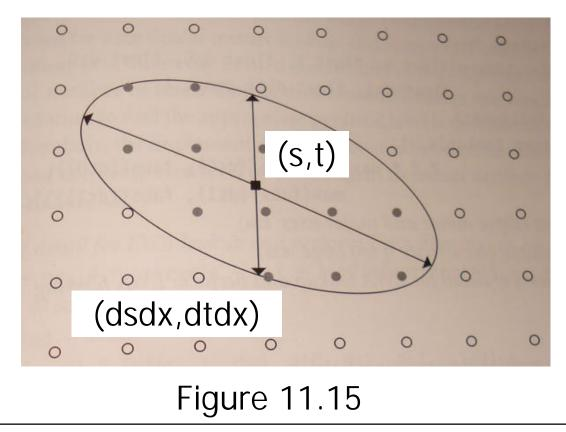
Isotropic Triangle Filter

- Not high quality, but efficient
- Takes (s,t) coordinate and a filter width
 - Yields a square to filter over
 - Isotropic does not support non-square or nonaxis aligned filter extents
- Performs trilinear interpolation over nearest MIP Map levels



Elliptically Weighted Average

- EWA regarded as one of best texture filtering algorithms
- Carefully derived from sampling theory
- Utilizes Gaussian filter
- Anisotropic can adapt to sampling rates



How is EWA Computed?

- Use the partial derivatives to create major and minor axes
 - Defines the ellipse
- Compute the eccentricity
 - Why?
 - But end result may end up blurry
 - The third parameter, maxAnisotropy, is used as a scaling factor higher values = less clamping
 - Graphics cards implement 1x 16x (though in a different fashion parallelogram vs ellipse)

How is EWA Computed? (2)


- Like in the Triangle Filter, EWA takes advantage of the MIP Map pyramid
- This time based on the length of the minor axis
- The implicit equation for an ellipse:

$$e(s,t) = As^2 + Bst + Ct^2 < F$$

How is EWA Computed? (3)

- Loop over candidate texels in bounding box
- Weight inside texels by Gaussian centered in the middle of the ellipse
 - Done with a Look-Up-Table
 - Independent of coordinate space
 - Exponential term computationally expensive
- Sum each texel's weight


Triangle versus EWA



(Real-Time Graphics)

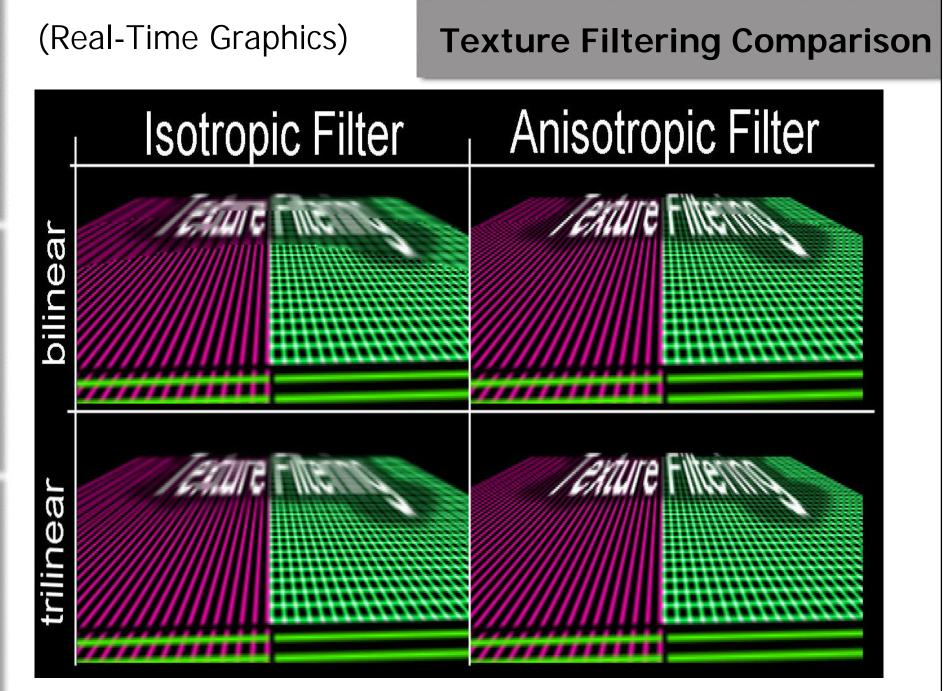
Anisotropic Filtering

Wikipedia



Trilinear MIP Mapping

w/ Anisotropic Filtering



<u>www.extremetech.com</u> - The Naked Truth About Anisotropic Filtering

Solid/Procedural Textures

- What do we do for the popular triangle meshes?
 - They don't have a natural (u,v) parameterization
- The (s,t) image map coordinates can be computed by any arbitrary function
- Solid textures texture functions are generalized over 3-D domains

Solid/Procedural Textures (2)

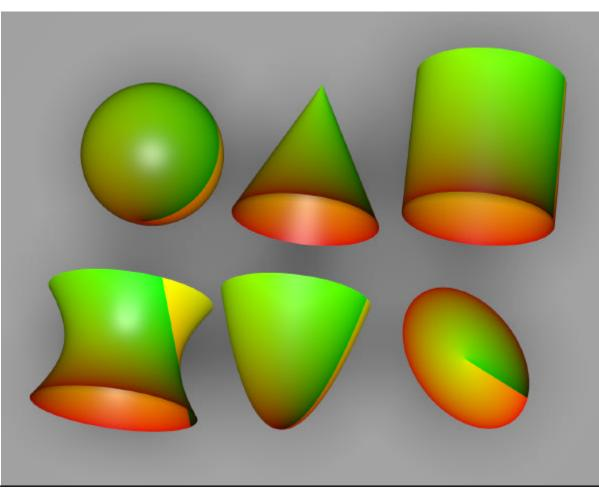
- Travis discussed an interface to computer 3D texture coordinates (TextureMapping3D)
- Photos are easy 2D images
- Difficult to acquire 3D representations
- Procedural texturing small programs generate texture values are arbitrary positions
- Growing field
- Possibly infinite detail!

The Ultimate Technique?

- Unfortunately, subtle details of appearance can be hard to control
- Antialiasing becomes a problem
- Expensive evaluation


Procedural Textures

- UV Texture
 - Map U to red
 - Map V to green
 - Get a smooth color change
 - Good for debugging



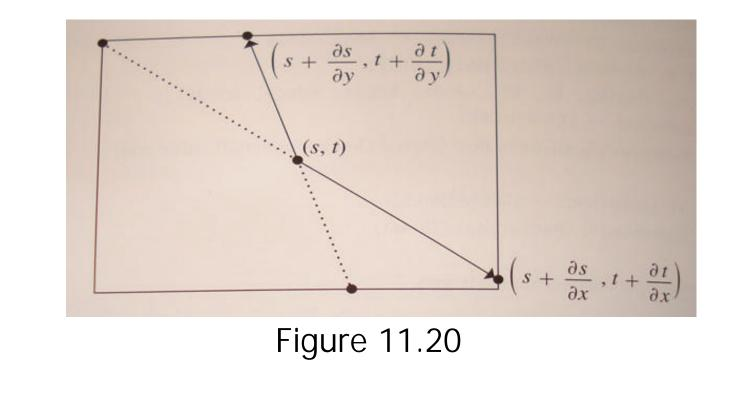
Procedural Textures

- Checkerboard
 - Alternating textures
 - Passed in by user
 - Constant
 Textures
 used here



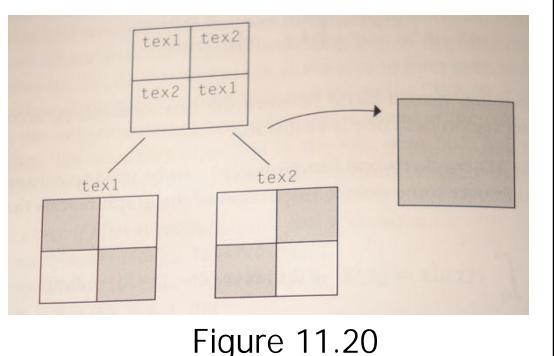
Avoiding Aliasing

- Simplest case, filter box lies within one of the textures
 - Compute bounding box on check
 - Check with axis-aligned bounding box



Lookup Method

- Blend two subtextures
 - Integrate the function to compute the average value over some extent
 - Complete each 1D direction and average
- However can be incorrect
- Each subtexture evaluates and antialiases as if completely visible



Supersampling

- Function is evaluated at a set of random stratified position around (s,t)
- 4 in s direction, 4 in t = 16 samples
- These are jittered to roughly cover the surface area
- Jitter values obtained though StratifiedSample2D()
- Shift by partial derivatives scaled by the jitter
- Finally, weight evaluated texture with a Gaussian filter
- Sum the results

One sample per pixel

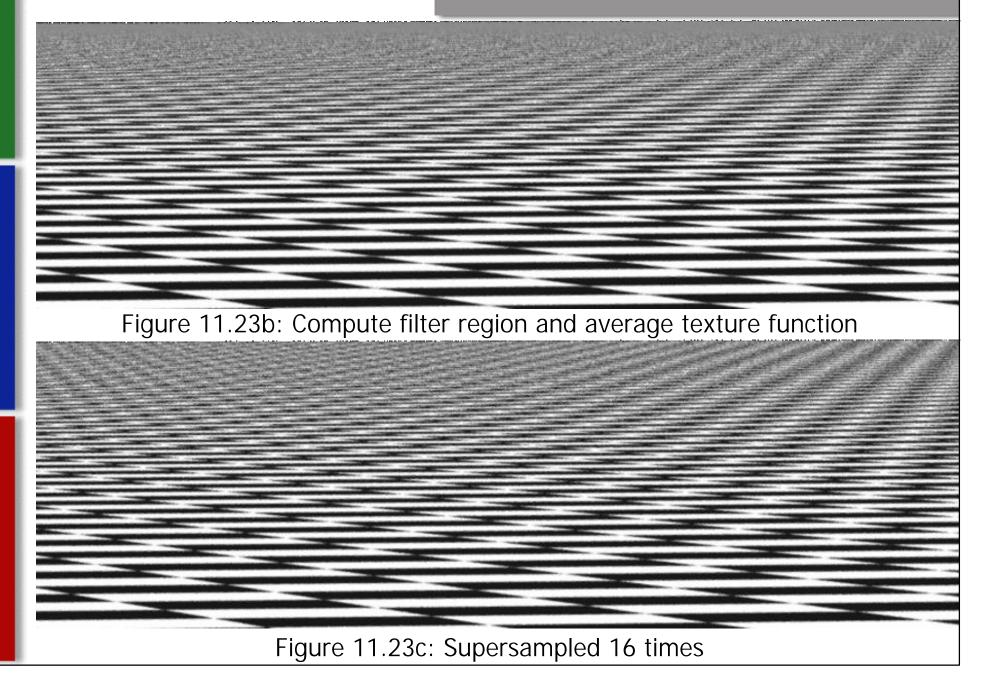
Antialiasing Comparison

Figure 11.23a: No effort to remove high frequency variation

Figure 11.23b: Compute filter region and average texture function

One sample per pixel


Antialiasing Comparison (2)



Solid Checkerboard

Figure 11.27

- A checkerboard, but in 3D cubes
- Object "carved out of"
- Checkerboard3D



Review

MIP Maps

- Solve high frequency textures
- Average relatively small number of samples
- Only 1/3 more space
- Isotropic Triangle Filter
 - Quick and better than unfiltered
 - Cannot show oblique surfaces in detail
- Elliptically Weighted Average
 - Preserves detail approaching perpendicual normals
 - Anisotropic (user controllable)

Review (2)

- Solid Textures are 3D maps
 - Carved out of, rather than painted on
- Procedual Textures utilize functions to calculate values at positions (2D or 3D)
 - Can be powerful, provide immense detail
 - Reduces memory requirements
 - Expensive to calculate
 - Introduces aliasing

Review (3)

- Procedural Antialiasing Techniques
 - Use average area in box filter to weight
 - Works fine for solid textures
 - Can introduce "incorrectness" for others
 - Guarantees no aliasing due to texture
 - But prone to blurring
 - Supersampling
 - Slower (multiple evaluations)
 - Susceptible to aliasing (poor sampling)
 - Less prone to blurring

References

- Physically Based Rendering. Pharr and Humphreys.
- *Wikipedia*. Assorted Entries
- <u>www.extremetech.com</u>. The Naked Truth About Anisotropic Filtering.

Questions?

